

# Two Rivers Greenway Bicycle and Pedestrian Report September 2022



BMTS 10/26/2022

January 1, 2022 → October 25, 2022

**Running Total** 

Total

5,080,034

**Monthly Total Counts** 

 $\Box$  09/01/2022  $\rightarrow$  09/30/2022

Total

**4** -6.1%

144,290

Monthly Daily Average

Peak Day

Saturday Sep 17, 2022

**7** +47.3%

10,293

Rolling Daily Average

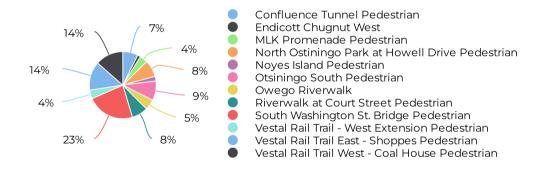
₱ Whole Period

Daily Average

4,147


#### **Pedestrian Distribution by Site**

 $\bigcirc 09/01/2022 \rightarrow 09/30/2022$ 



#### **Bicycle Distribution by Site**

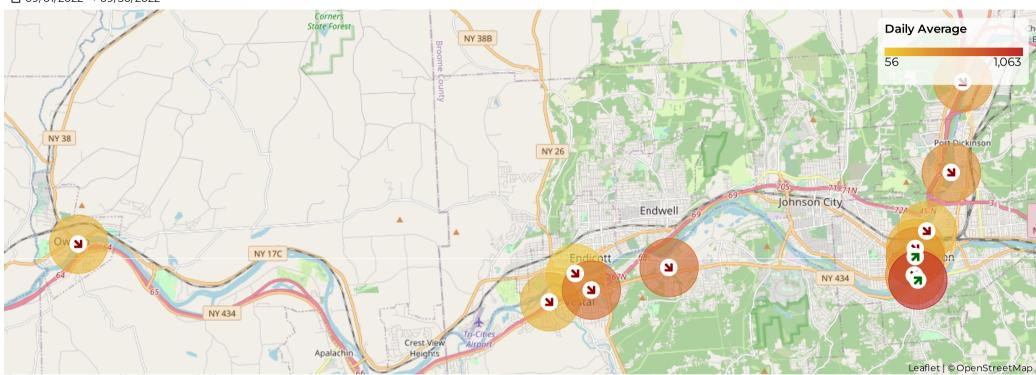
 $\bigcirc 09/01/2022 \rightarrow 09/30/2022$ 





January 1, 2022 → October 25, 2022

## 



∠ Compared to 08/04/2022 → 09/02/2022

January 1, 2022  $\rightarrow$  October 25, 2022

# **Total Monthly Counts** ☑ 09/01/2022 → 09/30/2022

Site	Total		Peak Day		Peak Count	
Confluence Tunnel	11,082	<b>^</b> 1430.7%	Sat Sep 17, 2022	Fri Oct 1, 2021	1,317	<b>^</b> 262.8%
Endicott Chugnut West	1,685	<b>→</b> -5.5%	Mon Sep 12, 2022	Thu Sep 16, 2021	92	<b>~</b> -24.6%
MLK Promenade	5,978	<b>∨</b> -16.0%	Fri Sep 9, 2022	Thu Sep 16, 2021	317	<b>~</b> -4.8%
North Ostiningo Park at Howell Drive	11,436	<b>∨</b> -28.8%	Sat Sep 10, 2022	Sun Sep 12, 2021	623	<b>∨</b> -25.6%
Noyes Island	5,272	<b>∨</b> -7.1%	Thu Sep 1, 2022	Fri Sep 17, 2021	239	<b>∨</b> -17.3%
Otsiningo South	13,087	<b>∨</b> -19.5%	Fri Sep 30, 2022	Sun Sep 12, 2021	889	<b>∨</b> -22.6%
Owego Riverwalk	5,972	<b>~</b> 4.2%	Thu Sep 1, 2022	Sat Sep 11, 2021	715	<b>^</b> 140.7%
Riverwalk at Court Street	12,759	<b>∨</b> -15.3%	Sat Sep 17, 2022	Sun Sep 12, 2021	730	<b>∨</b> -5.7%
South Washington St. Bridge	31,886	<b>▲</b> 323.9%	Sat Sep 17, 2022	Wed Sep 29, 2021	4,465	<b>~</b> 308.5%
Vestal Rail Trail - West Extension	6,350	<b>∨</b> -32.2%	Thu Sep 15, 2022	Sat Sep 11, 2021	357	<b>~</b> -61.5%
Vestal Rail Trail East - Shoppes	19,508	<b>∨</b> -30.1%	Thu Sep 1, 2022	Sat Sep 11, 2021	965	<b>~</b> -30.5%
Vestal Rail Trail West - Coal House	19,275		Thu Sep 1, 2022		967	

∠ Compared to 09/02/2021 → 10/01/2021



January 1, 2022 → October 25, 2022

## Bicycle Counts Previous Month © 09/01/2022 → 09/30/2022

Site •	Total		Daily Average		Peak Day		Peak Count	
Confluence Tunnel Cyclist	2,456	<b>^</b> 1559.5%	82	<b>^</b> 10.6%	Sat Sep 17, 2022	Fri Oct 1, 2021	130	<b>▲</b> 52.9%
MLK Promenade Cyclist	1,538	<b>∨</b> -1.9%	51	<b>∨</b> -1.9%	Fri Sep 2, 2022	Sun Sep 19, 2021	100	<b>^</b> 29.9%
North Ostiningo Park at Howell Drive Cyclist	1,980	<b>∨</b> -33.9%	66	<b>∨</b> -33.9%	Sun Sep 18, 2022	Sun Sep 19, 2021	137	<b>∨</b> -26.7%
Noyes Island Cyclist	2,675	<b>▲</b> 3.2%	89	<b>~</b> 3.2%	Wed Sep 21, 2022	Tue Sep 7, 2021	132	<b>^</b> 0.8%
Otsiningo South Cyclist	2,156	<b>∨</b> -27.2%	72	<b>∨</b> -27.2%	Sat Sep 10, 2022	Sun Sep 19, 2021	158	<b>∨</b> -21.8%
Riverwalk at Court Street Cyclist	3,680	▲ 9.9%	123	<b>^</b> 9.9%	Sat Sep 10, 2022	Sun Sep 12, 2021	173	<b>∨</b> -9.9%
South Washington St. Bridge Cyclist	4,994	<b>∨</b> -3.7%	166	<b>∨</b> -3.7%	Fri Sep 2, 2022	Mon Sep 6, 2021	247	<b>^</b> 17.6%
Vestal Rail Trail - West Extension Cyclist	1,444	<b>∨</b> -21.6%	48	<b>∨</b> -21.6%	Sat Sep 24, 2022	Mon Sep 6, 2021	95	<b>∨</b> -34.9%
Vestal Rail Trail East - Shoppes Cyclist	3,402	<b>∨</b> -17.9%	113	<b>∨</b> -17.9%	Sat Sep 10, 2022	Mon Sep 6, 2021	206	<b>∨</b> -21.1%
Vestal Rail Trail West - Coal House Cyclist	3,522		117		Thu Sep 1, 2022		217	

∠ Compared to 09/02/2021 → 10/01/2021



January 1, 2022 → October 25, 2022

## 

Site	Total		Daily Average		Peak Day		Peak Count	
Confluence Tunnel Pedestrian	8,626	<b>^</b> 1397.6%	288	<b>∨</b> -0.2%	Sat Sep 17, 2022	Thu Sep 30, 2021	1,187	<b>^</b> 298.3%
Endicott Chugnut West	1,685	<b>∨</b> -5.5%	56	<b>∨</b> -5.5%	Mon Sep 12, 2022	Thu Sep 16, 2021	92	<b>∨</b> -24.6%
MLK Promenade Pedestrian	4,440	<b>∨</b> -19.9%	148	<b>∨</b> -19.9%	Fri Sep 9, 2022	Thu Sep 16, 2021	243	<b>∨</b> -12.3%
North Ostiningo Park at Howell Drive Pedestrian	9,456	<b>∨</b> -27.6%	315	<b>∨</b> -27.6%	Sat Sep 10, 2022	Sun Sep 12, 2021	520	<b>∨</b> -23.8%
Noyes Island Pedestrian	2,597	<b>∨</b> -15.8%	87	<b>∨</b> -15.8%	Sat Sep 17, 2022	Fri Sep 17, 2021	121	<b>∨</b> -36.6%
Otsiningo South Pedestrian	10,931	<b>∨</b> -17.8%	364	<b>∨</b> -17.8%	Fri Sep 30, 2022	Sun Sep 12, 2021	830	<b>∨</b> -16.9%
Owego Riverwalk	5,972	<b>4.2</b> %	199	<b>~</b> 4.1%	Thu Sep 1, 2022	Sat Sep 11, 2021	715	<b>^</b> 140.7%
Riverwalk at Court Street Pedestrian	9,079	<b>∨</b> -22.5%	303	<b>∨</b> -22.5%	Sat Sep 17, 2022	Sun Sep 12, 2021	567	<b>∨</b> -2.6%
South Washington St. Bridge Pedestrian	26,892	<b>^</b> 1051.7%	896	<b>^</b> 1051.7%	Sat Sep 17, 2022	Wed Sep 29, 2021	4,230	<b>▲</b> 372.6%
Vestal Rail Trail - West Extension Pedestrian	4,906	<b>∨</b> -34.7%	164	<b>∨</b> -34.7%	Thu Sep 15, 2022	Sat Sep 11, 2021	299	<b>∨</b> -63.3%
Vestal Rail Trail East - Shoppes Pedestrian	16,106	<b>∨</b> -32.2%	537	<b>∨</b> -32.2%	Thu Sep 1, 2022	Sat Sep 11, 2021	774	<b>∨</b> -32.7%
Vestal Rail Trail West - Coal House Pedestrian	15,753		525		Sat Sep 10, 2022		762	

✓ Compared to  $09/02/2021 \rightarrow 10/01/2021$ 

