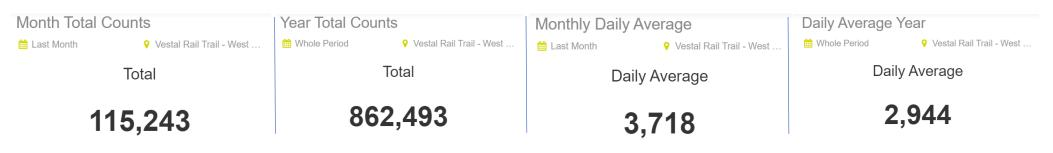
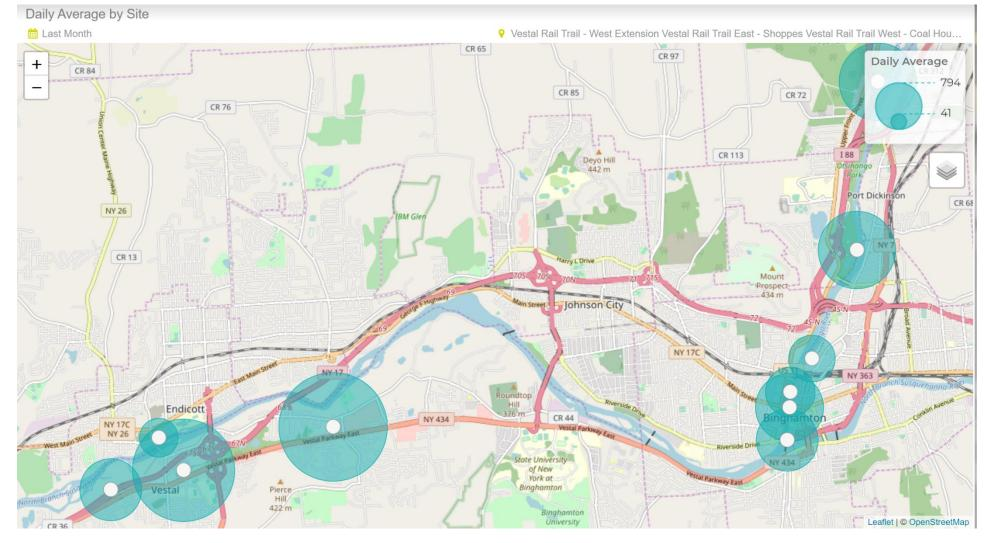


Bicyclist and Pedestrian Counters March 2020 Report | BMTS





Pedestrian Distribution by Site


🋗 Last Month

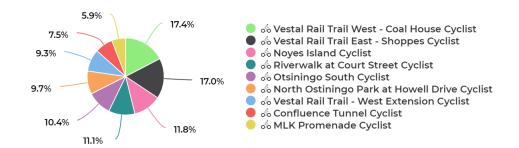
Vestal Rail Trail - West Extension Vestal Rail Trail East - Sho...



🛗 Last Month

Vestal Rail Trail - West Extension Vestal Rail Trail East - Sho...





Pedestrian Summary by Site

🛗 Last Month

Vestal Rail Trail - West Extension Vestal Rail Trail East - Shoppes Vestal Rail Trail West - Coal House North Ostiningo Park at Howell ...

Site	Total	Average	Peak Count	Peak Period
Confluence Tunnel Pedestrian	8,416	271	612	Fri Mar 27, 2020
Endicott Chugnut West	1,280	41	91	Thu Mar 26, 2020
MLK Promenade Pedestrian	4,143	134	250	Mon Mar 9, 2020
North Ostiningo Park at Howell Drive Pedestrian	13,267	428	1,009	Thu Mar 26, 2020
Noyes Island Pedestrian	2,492	80	167	Sun Mar 22, 2020
Otsiningo South Pedestrian	12,887	416	945	Thu Mar 26, 2020
Riverwalk at Court Street Pedestrian	9,774	315	652	Thu Mar 26, 2020
Vestal Rail Trail - West Extension Pedestrian	8,234	266	649	Fri Mar 27, 2020
Vestal Rail Trail East - Shoppes Pedestrian	22,654	731	1,650	Sun Mar 8, 2020
Vestal Rail Trail West - Coal House Pedestrian	20,513	662	1,481	Sun Mar 8, 2020

Cyclist Summary by Site

🛗 Last Month

9 Vestal Rail Trail - West Extension Vestal Rail Trail East - Shoppes Vestal Rail Trail West - Coal House North Ostiningo Park at Howell ...

Site	Total	Average	Peak Count	Peak Period
Confluence Tunnel Cyclist	871	28	70	Fri Mar 27, 2020
MLK Promenade Cyclist	680	22	50	Fri Mar 27, 2020
North Ostiningo Park at Howell Drive Cyclist	1,127	36	146	Fri Mar 27, 2020
Noyes Island Cyclist	1,364	44	111	Mon Mar 9, 2020
Otsiningo South Cyclist	1,201	39	132	Thu Mar 26, 2020
Riverwalk at Court Street Cyclist	1,283	41	94	Thu Mar 26, 2020
Vestal Rail Trail - West Extension Cyclist	1,078	35	134	Thu Mar 26, 2020
Vestal Rail Trail East - Shoppes Cyclist	1,964	63	176	Fri Mar 27, 2020
Vestal Rail Trail West - Coal House Cyclist	2,015	65	201	Thu Mar 26, 2020

*Owego & South Washington St. counters are experiencing technical difficulties and are not included in this report. Averages and counts may seem lower because of the absence of these two locations.