

# June 2022 Two Rivers Greenway Bicyclist and Pedestrian Report



BMTS 07/19/2022

January 1,  $2022 \rightarrow July 18$ , 2022

#### **Running Total**

Whole Period

Total

4,578,797

#### **Monthly Total Counts**

**1** 06/01/2022 → 06/30/2022

Total

**7** +18.5%

176,209

#### **Monthly Daily Average**

**m** 06/01/2022 → 06/30/2022

Peak Day

Friday Jun 17, 2022

8,714

+27.0%

#### Rolling Daily Average

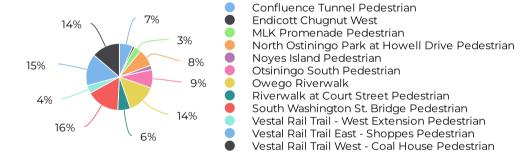
Whole Period

Daily Average

4,066

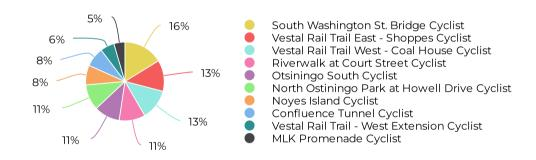
#### **Pedestrian Distribution by Site**

**#** 06/01/2022 → 06/30/2022



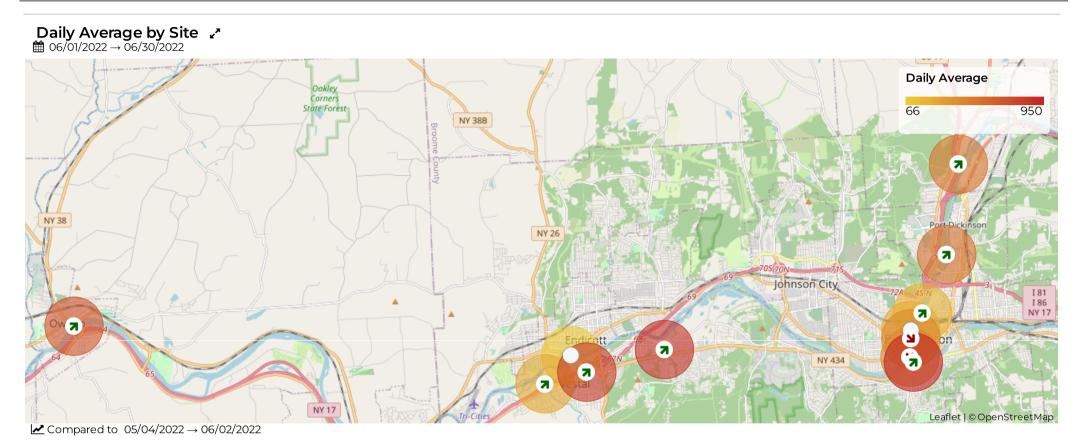
#### **Bicycle Distribution by Site**

**(** 06/01/2022 → 06/30/2022



1

January 1, 2022 → July 18, 2022





January 1,  $2022 \rightarrow July 18$ , 2022

## 

Site	Total		Peak Day		Peak Count	
Confluence Tunnel	12,193	<b>^</b> 9.5%	Tue Jun 28, 2022	Sat Jun 5, 2021	642	<b>^</b> 17.6%
Endicott Chugnut West	1,384	<b>∨</b> -2.7%	Mon Jun 20, 2022	Tue Jun 29, 2021	109	<b>^</b> 26.7%
MLK Promenade	6,325	<b>∨</b> -6.0%	Sat Jun 4, 2022	Thu Jun 24, 2021	302	<b>~</b> -6.5%
North Ostiningo Park at Howell Drive	15,603	<b>∨</b> -0.1%	Mon Jun 20, 2022	Wed Jun 16, 2021	825	<b>^</b> 5.9%
Noyes Island	5,795	<b>∨</b> -8.9%	Sat Jun 25, 2022	Sun Jun 20, 2021	260	<b>∨</b> -37.0%
Otsiningo South	16,294	<b>▲</b> 0.3%	Mon Jun 20, 2022	Wed Jun 16, 2021	820	<b>▲</b> 3.8%
Owego Riverwalk	20,157	<b>~</b> 213.8%	Fri Jun 17, 2022	Fri Jun 4, 2021	3,364	<b>^</b> 708.7%
Riverwalk at Court Street	12,380	<b>^</b> 12.0%	Sat Jun 4, 2022	Wed Jun 16, 2021	708	<b>▲</b> 32.3%
South Washington St. Bridge	28,499	<b>^</b> 19.8%	Fri Jun 10, 2022	Fri Jun 18, 2021	1,113	<b>^</b> 1.0%
Vestal Rail Trail - West Extension	7,513	<b>~</b> 2.5%	Sun Jun 5, 2022	Wed Jun 16, 2021	365	<b>~</b> 1.1%
Vestal Rail Trail East - Shoppes	26,271	<b>~</b> 10.1%	Mon Jun 20, 2022	Wed Jun 23, 2021	1,267	<b>^</b> 13.4%
Vestal Rail Trail West - Coal House	23,795	<b>^</b> 10.1%	Mon Jun 20, 2022	Wed Jun 23, 2021	1,193	<b>^</b> 15.5%

✓ Compared to  $06/02/2021 \rightarrow 07/01/2021$ 



January 1, 2022 → July 18, 2022

## Bicycle Counts Previous Month © 06/01/2022 → 06/30/2022

Site	Total		Daily Average		Peak Day		Peak Count	
Confluence Tunnel Cyclist	2,838	<b>^</b> 14.5%	95	<b>^</b> 14.5%	Mon Jun 13, 2022	Wed Jun 23, 2021	164	<b>~</b> 32.3%
MLK Promenade Cyclist	1,613	<b>∨</b> -8.7%	58	<b>∨</b> -2.2%	Mon Jun 13, 2022	Fri Jun 25, 2021	118	<b>~</b> 35.6%
North Ostiningo Park at Howell Drive Cyclist	3,751	<b>4</b> .4%	125	<b>~</b> 4.4%	Mon Jun 20, 2022	Sun Jun 20, 2021	215	<b>^</b> 13.8%
Noyes Island Cyclist	2,880	<b>~</b> -8.9%	96	<b>∨</b> -8.9%	Mon Jun 13, 2022	Sun Jun 20, 2021	136	<b>∨</b> -52.1%
Otsiningo South Cyclist	3,779	<b>^</b> 9.8%	126	<b>^</b> 9.8%	Mon Jun 20, 2022	Sun Jun 20, 2021	216	<b>^</b> 10.2%
Riverwalk at Court Street Cyclist	3,819	<b>^</b> 17.3%	127	<b>^</b> 17.3%	Mon Jun 13, 2022	Sun Jun 27, 2021	198	<b>^</b> 16.5%
South Washington St. Bridge Cyclist	5,770	<b>^</b> 14.5%	192	<b>^</b> 14.5%	Thu Jun 30, 2022	Sun Jun 27, 2021	267	<b>~</b> 17.1%
Vestal Rail Trail - West Extension Cyclist	2,049	<b>∨</b> -1.3%	68	<b>∨</b> -1.3%	Sun Jun 19, 2022	Sat Jun 12, 2021	112	<b>∨</b> -10.4%
Vestal Rail Trail East - Shoppes Cyclist	4,551	<b>^</b> 10.2%	152	<b>^</b> 10.2%	Sun Jun 5, 2022	Sat Jun 12, 2021	270	<b>~</b> 1.1%
Vestal Rail Trail West - Coal House Cyclist	4,463	<b>~</b> 3.0%	154	<b>^</b> 6.6%	Sun Jun 5, 2022	Sat Jun 12, 2021	314	<b>^</b> 18.0%

∠ Compared to 06/02/2021 → 07/01/2021



